**Inductive Sensors** BES 516-3005-G-E4-C-PU-02 M5x0.5 x 27 normally-open **Sn=1,5mm** shielded

#### **Common Data**

Mounting in steel shielded Rated operating distance Sn 1,5mm Assured operating distance Sa 0...1.2mm Repeatability R ≤ 5% Hysteresis ≤ 15% Function indication Ambient temperature range -25...+70°C Polution Degree Time delay before availability ≤ 10ms

# **Mechanical Data**

Measurements BxHxT or DxT M5x0.5 x 27mm Housing material stainless steel Material of sensing face POM Degree of protection IP67IP Connection Cable Cable type LifY-11Y-O

Schock: Halfsinus, 30 gn, 11ms

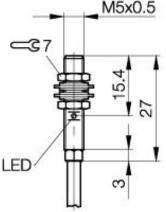
Vibration: 55 Hz, 1mm Amplitude, 3 x 30 Minutes

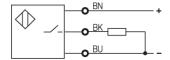
## **Electrical Data**

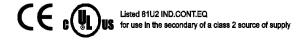
Current type DC Wiring 3-Wire switching function normally-open Output signal PNP Rated opertional voltage 24 DCV Rated opertional current 100mA 10...30 DCV Supply voltage ≤ 10% Ripple max. switching frequency 3000Hz No-load supply current ≤ 10/≤ 3mA Off-state current ≤ 80µA Voltage drop ≤ 3.0/-V Short circuit protection yes Protected against polarity reversal yes

## Remarks

Mounting Instructions 825357







Utilization categories Insulation class

DC 13

## Datasheet number:

Definitions see general catalog. If not otherwise noted, ratings according to IEC 60947-5-2 (DIN EN60947-5-2)

Balluff GmbH Schurwaldstrasse 9 73765 Neuhausen a.d.F. Phone (07158) 173-0 Fax (07158) 5010

